

## EN8MPL5020 | DATASHEET

# 8 Megapixel high resolution fixed focal lens for 1" sensors, focal length 50 mm, f/N 2.0 - 22, C-mount







#### **SPECIFICATIONS**

## **Optical specifications**

The second secon		
Focal length	(mm)	50
Magnification <sup>1</sup>	(x)	0.222
Image circle	(mm)	16.0
Max sensor size		1"
WD range <sup>2</sup>	(m)	0.25 - inf
f/N		2.0 - 22
Back focal length	(mm)	21.35
Distortion on 1/2" <sup>3</sup>	(%)	0.01
Distortion on 2/3" <sup>3</sup>	(%)	0.01
Distortion on 1" <sup>3</sup>	(%)	0.01
Iris control		Manual
Focus Control		Manual

## **Mechanical specifications**

Mount		С
Filter thread		M37 x 0.5
Length <sup>4</sup>	(mm)	48.2
Outer Diameter	(mm)	42.4
Mass	(g)	120
Set screw thread		M2 x 5

#### **Environment**

Operating temperature range (°C) -10-+50

#### **KEY ADVANTAGES**

#### **Compact and Anti-Vibration design**

Designed for factory automation, the EN8MP lenses are among the most compact fixed focal length lenses on the market for sensor format up 1".

#### **High resolution**

Suitable with cameras with sensors up to 1", e.g. the Sony 9mp and 20 mp, and the Sony Pregius IMX174 and IMX249 with 1/1.2" format.

## High quality / price ratio

High performance with reasonable cost.

#### **Low distortion**

Even down to 0.01 %.

**EN8MP series** is a series of fixed focal length lenses that has a very compact design for a high resolution 1" lens.

## **ANGLE OF VIEW**

Sensors	Diagonal (°)
1/2" (6.4 x 4.8 mm x mm)	9.1
2/3" (8.5 x 7.1 mm x mm)	12.6
1" (12.44 x 9.83 mm x mm)	18.2

## FIELD OF VIEW AT MINIMUM WORKING DISTANCE

Sensors	(mm x mm)
1/2" (6.4 x 4.8 mm x mm)	28.84 x 21.63
2/3" (8.5 x 7.1 mm x mm)	38.31 x 31.95
1" (12.44 x 9.83 mm x mm)	56.06 x 44.30

<sup>&</sup>lt;sup>1</sup> Calculated at minimum working distance

#### **COMPATIBLE PRODUCTS**

## Full list of compatible products available here.



A wide selection of innovative machine vision components.

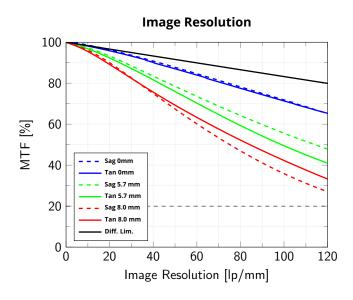
Working distance: distance between the front end of the mechanics and the object

<sup>&</sup>lt;sup>3</sup> Value calculated at the corner point of the sensor diagonal. For distortion graphs see below

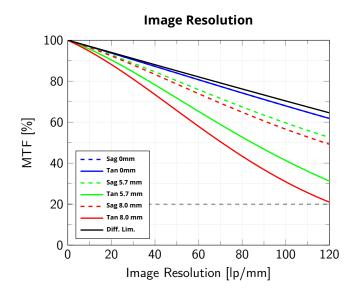
<sup>&</sup>lt;sup>4</sup> Measured from the front end of the machanics to the camera flange at infinite focusing



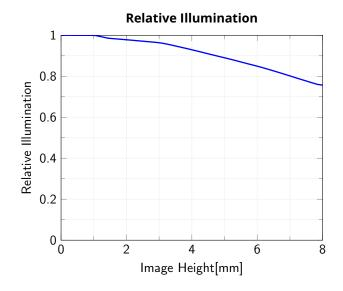
## **DATA AT INFINITE WORKING DISTANCE**



Modulation Transfer Function (MTF) vs. Image Resolution, wavelength range 486 nm - 656 nm, at infinite working distance and maximum aperture



Modulation Transfer Function (MTF) vs. Image Resolution, wavelength range 486 nm - 656 nm, at infinite working distance at f/4



Relative illumination vs. Image Field Height, from the optical axis to the maximum image height at maximum aperture

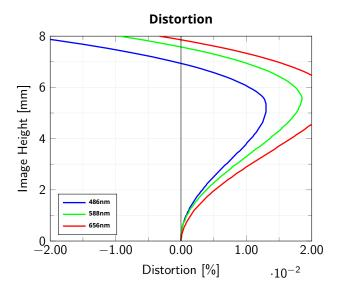
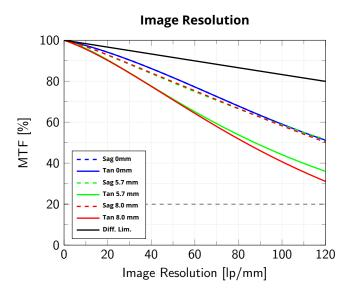


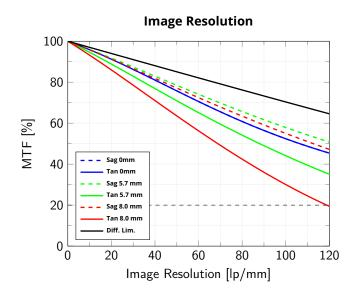
Image Field Height vs. Distortion, from the optical axis to the maximum image height



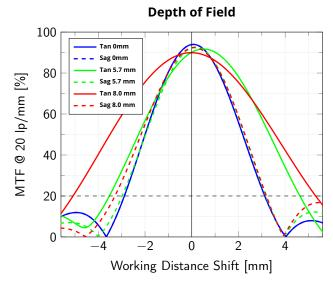
## **DATA AT MINIMUM WORKING DISTANCE**



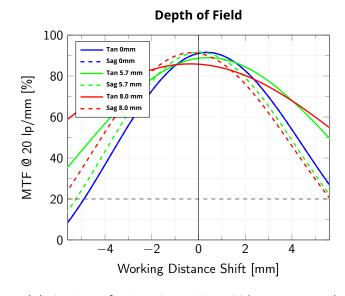
Modulation Transfer Function (MTF) vs. Image Resolution, wavelength range 486 nm - 656 nm, at minimum working distance and maximum aperture



Modulation Transfer Function (MTF) vs. Image Resolution, wavelength range 486 nm - 656 nm, at minimum working distance at f/4



Modulation Transfer Function (MTF) @ 20 lp/mm vs. Working Distance Shift from the best focus at minimum working distance, wavelength range 486 nm - 656 nm, maximum aperture



Modulation Transfer Function (MTF) @ 20 lp/mm vs. Working Distance Shift from the best focus at minimum working distance, wavelength range 486 nm - 656 nm, f/4